


//retail display solutions

cutting edge solutions for retailers and brands



retail display solutions

The range of display solutions have been designed using a modular approach and can be adapted to suit most retail display applications. //a complete retail display solution



The range of retail display products provide high quality, cutting edge solutions for retailers, brands and designers. The versatility of the Modular System has been used to create a product range including: counters, showcases, display stands and stand alone retail merchandising units.

# //retail display

The system can also be customised to create light walls, partitions, cladding and bespoke displays and is the retail display system of choice both internationally and in the UK.



modular





counter Showcases Secure counter range available in standard and bespoke configurations to suit specific needs. free standing or linked in a modular layout and enhanced with stunning lighting and finishes.

Gondolas Made from 8mm tempered safety glass, offering contemporary open displays with no barriers to purchase.

### //choice

All display products are designed and manufactured to the highest specifications. The system offers unbeatable quality and flexibility and presents the opportunity to create the retail display layout and environment you desire.







design and detail	p4/5	tower showcases	p10/11
counter showcases	p4/5	blade showcases	p12/13
counter showcases	p6-9	gondolas	p14/15







Display Stands Shelving units, illuminated walls, product display stands. The design team can deliver solutions for all.

#### **Retail Merchandising Units**

Allow brands and retailers selfcontained secure merchandising opportunities in areas offering maximum impact.



The wide range of feature profiles and accessories, create individual and inspirational interior displays.

### //a complete retail display solution



By combining the range of retail display profiles with material finishes including real wood veneers, digital graphics, tempered glass and lighting, simply stunning designs are created. Be it secure or open stands, offers design solutions that your competitors will envy.

# //design

anodised aluminium profiles are at the heart of all our retail display products. All showcases are factory built, tested and ready to use.



### eye catching products



By imaginatively combining profiles from the range and blending them with other materials and finishes, unique displays can be created to give your interior that premium look.



gondolas

showcases

High quality locks for both hinged and sliding, glass and cupboard doors.

Rounded or square, slim line or chunky, chrome or matte. All corner details are precision die cast and made to exacting tolerances.

Tempered safety glass doors with crystal polished edges can be supplied hinged or sliding.

### //detail

At times our obsession with detail drives us crazy. The resultant effect being better engineered design solutions with attention to detail that makes our range sell more products and last longer, whilst offering optimum security and meeting all appropriate safety standards.

attention to detail	secure merchandising
	fine finishes
	adjustable shelving
	high quality lighting
	modular design
	tempered safety glass





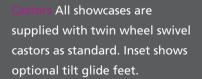




maximum impact.











retail display solutions

Security is paramount in all counters.

Our standard range has locking glass sliding doors to both display and storage areas.



The counter range is set apart by its simplicity. A versatile range of counters and till points allows you to create stylish and effective retail environments to meet every conceivable need.

### //counter showcases

counter showcases are equally effective when used freestanding or linked together to create islands and flush fit counter display solutions.





//unique contemporary design

The range consists of all glass, glass with storage facility and all storage counters. Corner units, till points and counter tops provide infinite linked solutions to fit any space.



counter showcases

www.shopequip.co.uk

counter showcases

### //created to complement any layout

Combining the various elements of the Unibox counter range gives retailers and designers the option of creating island displays or full store interiors for maximum merchandising effect.

### //create

There is a wide range of standard sizes that can be complemented with our bespoke unit design service.



#### 01. Till Points

Designed to accommodate PC storage, cable management, cash desks and monitors.



#### 02. Counters

Available in various dimensions with combinations of display and storage to suit most requirements.



#### 03. Corner Units


Designed to be combined with counters for island displays.



Combined with counters corner towers offer maximum merchandising potential.

#### **05. Counter Tops**

These cabinets offer POP merchandising potential, can be branded and co-ordinated with counter configurations.



The standard cabinet range is available in satin silver finish, with other finishes available on request including chrome, polished gold, wood grain and stainless steel effects.

#### full display counter

 ub01
 w 1000mm
 d 600mm
 h 900mm

 ub02
 w 1250mm
 d 600mm
 h 900mm

 ub03
 w 1500mm
 d 600mm
 h 900mm

### two thirds display counter

 ub04
 w1000mm
 d 600mm
 h 900mm

 ub05
 w1250mm
 d 600mm
 h 900mm

 ub06
 w1500mm
 d 600mm
 h 900mm

### one third display counter

ub07 w1000mm d 600mm h 900mm ub08 w1250mm d 600mm h 900mm ub09 w1500mm d 600mm h 900mm

#### solid counter

ub44 w1000mm d600mm h900mm ub45 w1250mm d600mm h900mm ub46 w1500mm d600mm h900mm

















### full display corner counter

ub22 w 810mm d 810mm h 900mm

### two thirds display corner counter

ub23 w 810mm d 810mm h 900mm

### one third display corner counter

ub24 w 810mm d 810mm h 900mm

#### solid corner counter

ub47 w 810mm d 810mm h 900mm



counter

corner counter

counter showcases

Our fastidious attention to detail makes our products enhance any retail environment, whether used as a free standing display or whole interior solution.



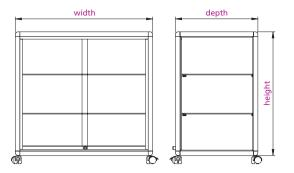
corner showcase


counter till point

counter shelf unit

counter top showcase







### w 810mm d 810mm h1932mm

ub37 to match full display counter

corner tower showcase

ub38 to match two thirds display counter

ub39 to match one third display counter

#### counter top showcase

ub28 w 350mm d 350mm h 350mm



ub32 w 600mm d 600mm h 900mm









### counter top showcase

ub27 w 350mm d 350mm h 700mm

### counter till point

ub30 w 600mm d 600mm h 900mm

All cabinets are manufactured in the UK using tempered safety glass (BS6206 class A).





Tower showcases are the most popular choice for both retailers and brands. They offer maximum visual impact, securely displaying all manner of high value or fragile goods and can be merchandised to consistently promote sales. Many leading international brands choose towers for their instore POP displays.

### //tower showcases



towers offer visually appealing, secure display solutions that can be configured to offer brand identity or co-ordinated with your interior finishes.



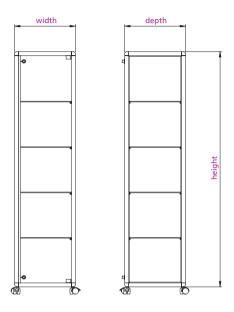
Full height hinge door stops and sliding door anti lift out blocks are fitted as standard. Optional alarms are available for additional security.



tower showcases

# tower showcases

### //leading innovations in retail





tower showcases

Showcases with header panels include 3 piece 35 watt halogen 240 volt downlight set as standard.

Cupboard height on three quarter display showcases is 430mm.

full display tower showcase				
ub10 standard		ub13 wide		
height	1932mm	height	1932mm	
depth	500mm	depth	450mm	
width	500mm	width	1000mm	

full display tower showcase with header panel			
ub11 standard		ub14 wide	
height	1932mm	height	1932mm
depth	500mm	depth	450mm
width	500mm	width	1000mm

three quarter display tower showcase			
ub25 standard		ub26 wide	
height	1932mm	height	1932mm
depth	500mm	depth	450mm
width	500mm	width	1000mm

three quarter display tower showcase with header panel			
ub12 standard		ub15 wide	
height	1932mm	height	1932mm
depth	500mm	depth	450mm
width	500mm	width	1000mm
















Inspired by a visit to Ferrari in Maranello, Italy, the Blade design encompasses details from the F1 cars on display and the beautifully designed store interior.



The blade showcase range was conceived as retail furniture that can be combined with graphic displays to create stunning and highly individual retail display units. The aerofoil shaped corner profiles make a bold statement and are particularly suitable for product promotions.

## //blade showcases



Designers have selected the range to promote fashion items, electrical goods, cameras, perfumes and cosmetics.



//a truly contemporary look

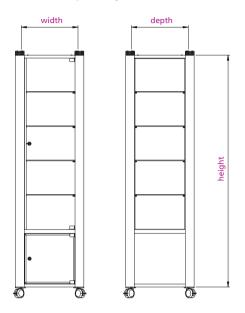
Use a variety of colours and materials to feature alongside the blade profile for that modern contemporary look.



blade showcases

# blade showcases

### //contemporary solutions





Designer castors complete the stylish, chic design.

blade full display tower showcase			
ub10 blade			vith header panel wnlighter set
height	1932mm	height	1932mm
depth	500mm	depth	500mm
width	500mm	width	500mm

ı	blade three quarter display tower showcase			
	ub25 blade			vith header panel wnlighter set
	height	1932mm	height	1932mm
	depth	500mm	depth	500mm
	width	500mm	width	500mm

blade full display tower showcase wide			
ub13 blade		ub14 blade with header panel & 3 piece downlighter set	
height	1932mm	height	1932mm
depth	450mm	depth	450mm
width	1000mm	width	1000mm

blade three quarter display tower showcase wide			
ub26 blade		ub15 blade with header panel & 3 piece downlighter set	
height	1932mm	height	1932mm
depth	450mm	depth	450mm
width	1000mm	width	1000mm





A wide range of sizes to suit a variety of needs that are available to order ex-stock.



The gondola range is ideal for use in retail displays where the product is the star and there are no barriers to purchase. They are particularly suitable for the display of giftware, glassware, china and electrical goods creating an impact in any retail environment.

# //gondolas

The glass gondola range has been designed to complement the showcase range.







gondolas

### ondola

### //create an impact

_		ī	
8			
-0	height		
-	he		

gondola	01	
ug01		
height	1400mm	
depth	660mm	
width	1500mm	

gondola 02	
ug02	
height 1400mm	
depth 660mm	
width 1120mm	

0 010	<b>a</b>	Dire	910	
B 848 1	0	OHO .	<del> </del>	height
0 0/0	<del>-</del>	900	0110	heij
depth		w	idth	-

gondol	a 03
ug03	
height	1400mm
depth	660mm
width	730mm

gondola 04	1 10 10
ug04	
height 1400mm	
depth 660mm	
width 2110mm	



gondolas



gondola	ı 06	
ug06		
height	1400mm	
depth	660mm	
width	1510mm	

High quality chrome fixings for stylish glass to glass connections.





Constructed from 8mm CNC machined, tempered safety glass and joined by chrome plated connector brackets, the gondolas sit on sturdy 18mm thick wooden bases that are offered in a range of finishes that match those of showcases.

If your perception of a retail merchandising unit is a brightly painted horse and cart (minus the horse!), awkwardly sitting in a shopping mall walkway, crammed with goods, think again.



RMUs well and truly break the mould. Manufactured in the UK with the structural elements of the Modular System, they are more like miniature modernist buildings than market stall carts.

Extensive use of aluminium profiles, tempered safety glass, CNC fabricated steelwork and electrically operated security shutters ensure that Unibox RMUs can be styled to meet retailer and brand aspirations.

## //retail merchandising

Our standard and bespoke solutions will attract maximum sales impact in areas of heavy foot fall. They offer mall and other property managers the opportunity to create extra retail floor space and premium income.





RMUs are fully factory built in modules and assembled at site in record time without the need for civil work.



**RMUs** 

### //individually designed to meet your needs

If you want to maximise sales in public spaces, be it fashion ware, consumer electronics, jewellery, flowers, cameras or brand promotions... why not explore the possibilities with the design team.

### units

etail merchandising units







All power and data transfer requirements can be accommodated and are designed and inspected by NICEIC approved electrical engineers. Firetrace® automatic fire detection and extinguisher system, configured and fitted by our own certified engineers, complies with legislation and protects your investment.



Design details and construction quality match those of architect designed, modern buildings.
RMUs are designed to perform...for years.

For an individual look, showcases can be powder coated to match corporate colours and branding.



All our wall mounted cabinets are supplied with heavy duty keyhole brackets enabling them to be securely yet discreetly fixed to the wall. Made to the same exacting standards as our counters and towers, wall mounted cabinets can be supplied both with and without lighting and can also be supplied with branded or illuminated header panels.

### //wall cabinets

Wall mount cabinets are perfect for mounting at eye level and take up no floor space making them ideal for smaller spaces.



retail display solutions





ub21 features 3 piece 35watt halogen 240 volt downlight set.





isplay stand

The system gives you the freedom to create a display solution that is unique, stylish and eye-catching. Be inspired





The Modular System has been used to create a vast array of bespoke display stands. Its modular nature allows high quality bespoke display stands to be designed, developed, prototyped, brought to production and roll out in record time.

# //display stands

What type of stands have been made? Football pitch advertising hoardings, motorcycle helmet displays, Peugeot showroom graphics, Vodafone interactive units, football display stands for Mitre, and more... many more.

display stands





Talk to our design team about how to adapt for your next project.



//retail display solutions

ZECHN

DISPLAY EXHIBITION
A SHOP EQUIPMENT

### John Ellis Shop Equipment Limited

TEL: 01223 892283 FAX: 01223 891572 johnellis@shopequip.co.uk

www.shopequip.co.uk